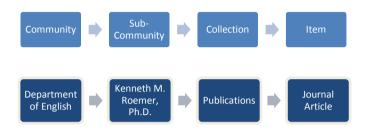
## **Procedures for Submitting Items into the ResearchCommons**

The following procedures should be used for the submission of single items into the ResearchCommons (RC). Before submitting any items into the RC for the first time, you will need to contact Faedra Wills (wills@uta.edu) to have a Community created for you.

**Step 1:** Browse to the following URL: <u>researchcommons.uta.edu</u> and login using your NetID and password (the Login button is located on the upper right corner of the main page).

The structural hierarchy for the RC is as follows:



From the main page, choose the Community, Sub-community and lastly the Collection you would like to add the resource to. Likewise, you can go directly to the collection you would like to add an item to if you know the persistent URL and then login.

**Step 2:** On the Collection page, click on the "Submit a new item to this collection" link.

# Publications BROWSE BY By Issue Date Authors Titles Subjects Search within this collection: Go Submit a new item to this collection Recent Submissions Technology, Corporation, and Utopia: Gillette's Unity Regained Roemer, Kenneth M. (John Hopkins University PressSociety for the History of TechnologyDepart Texas at Arlington, 1985-07)

**Step 3:** Enter all necessary information into the **first screen** of the Item Submission template. Only the Title field and the Year under Date of Issue are required. All other fields are optional, but recommended if known.

## Item submission

			Upload	Review	License	Complete		
escribe l	tem							
uthors:								
ast name, <i>e.</i>	g. Smith				First name	(s) + "Jr", e.g.	Donald Jr	
								Add
iter the name	es of the au	uthors of thi	s item belo	W.				
tle: *								
Procedures f	or Adding I	tems to RC	- 2015					
nter the main	title of the	item.						
ther Titles:								
								Add
the item has	anv alterna	ntive titles, p	olease ente	r them belo	DW.			
	,	- 1						
ate of Issue:	*							
ear			N	lonth			Day	
							<b>•</b>	
2015								

# Tip:

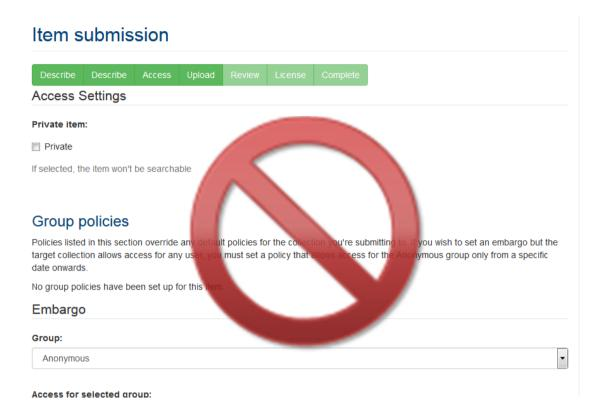
In the Language drop-down menu, select English (United States) unless the resource is written in a language other than English. For non-English resources, select the appropriate language in the drop-down menu.

**Step 4:** Click "Next" to advance to the **second screen** of the Item Submission form. On this page, you have the option to add subjects/keywords and other descriptive information regarding the resource. While none of the fields on this screen are required, it is highly recommended you include Subjects/Keywords to aid in the discoverability of your resource.

# Item submission

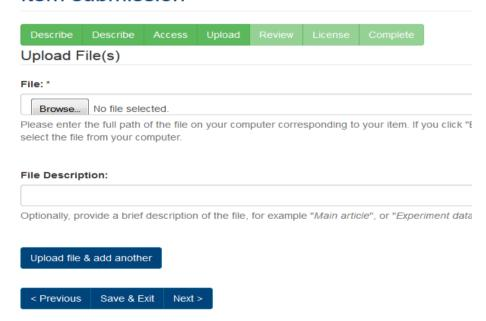
Describe	Describe	Access	Upload	Review	License	Complete
Describe	Item					
Subject Key	words:					
Enter approp	riate subject	keywords	or phrases	below.		
Institution	al Repository	/				
Procedure						
Tutorial	Adding to IR	R				
Remove						
Abstract:						
Enter the abs	stract of the i	tem below				
		bolow.				
Sponsors:						

**Step 5:** Click "Next" to advance to the **Access Settings** page. The page is used only by the RC administrators and therefore should be skipped. Simply proceed to the bottom of the page and click "Next" to advance to the next stage in the Item Submission process.

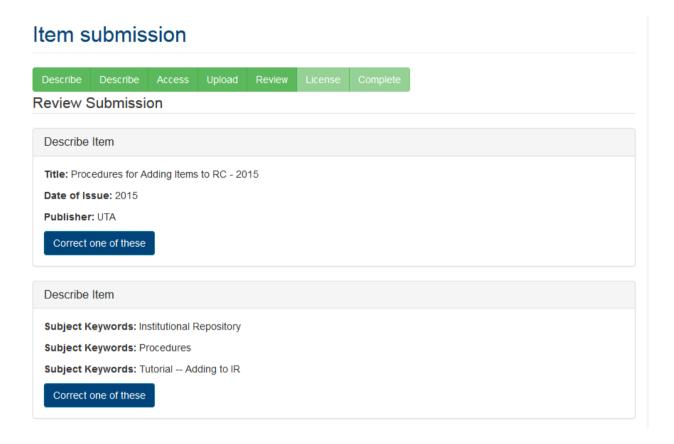


**Step 6:** Using the browse button, navigate to the resource you wish to upload to the RC. Add a file description and click "Next".

### Item submission



**Step 7:** Review Submission. If any items need to be corrected, click the "Correct one of these" buttons under the appropriate section you wish to modify.



After making any necessary corrections, click "Next".

**Step 8:** Review the License and check the "I grant the License" box at the bottom. Then click the "Complete submission" button.

Congratulations, you have successfully submitted an item to the ResearchCommons. You should immediately receive an email confirming that the item was successfully added. Included in the email is the permanent URL to your resource.

You submitted: Procedures for Adding Items to RC - 2015

To collection: ResearchCommons Workshop

Your submission has been accepted and archived in DSpace, and it has been assigned the following identifier:  $\underline{ \text{http://hdl.handle.net/10106/25276} }$ 

Please use this identifier when citing your submission.

Many thanks!

**DSpace**